HCS[®] – supplementary range

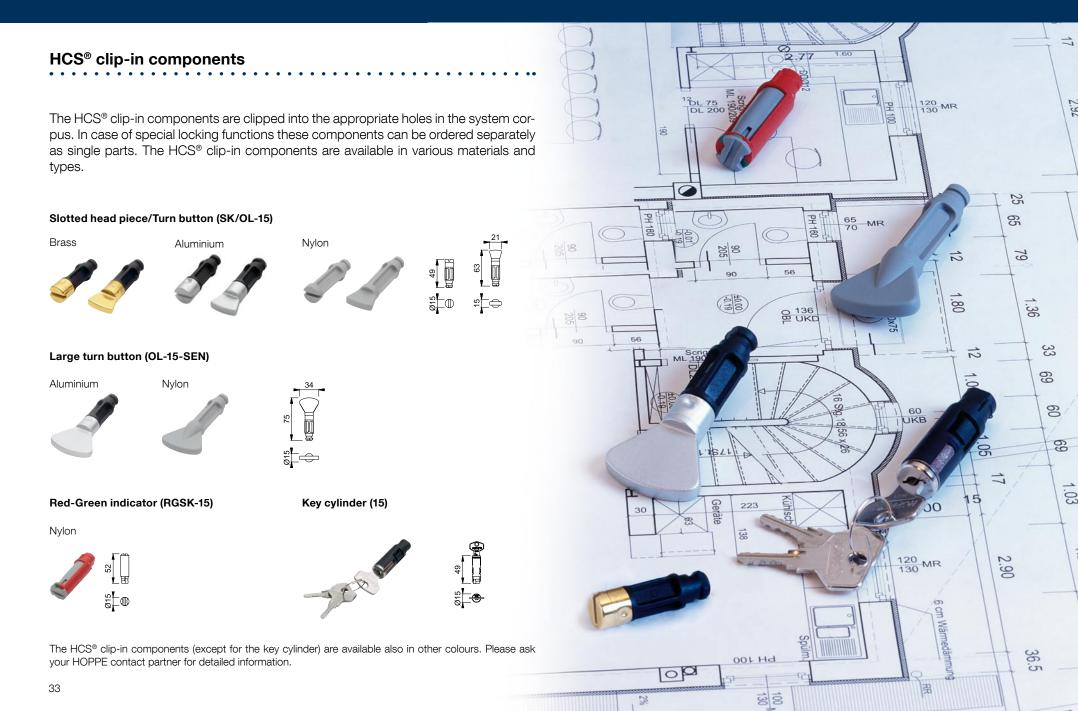


As standard, all HCS[®] Compact Systems are supplied with decorative rings, latch set (60 mm backset) and the clip-in components chosen.

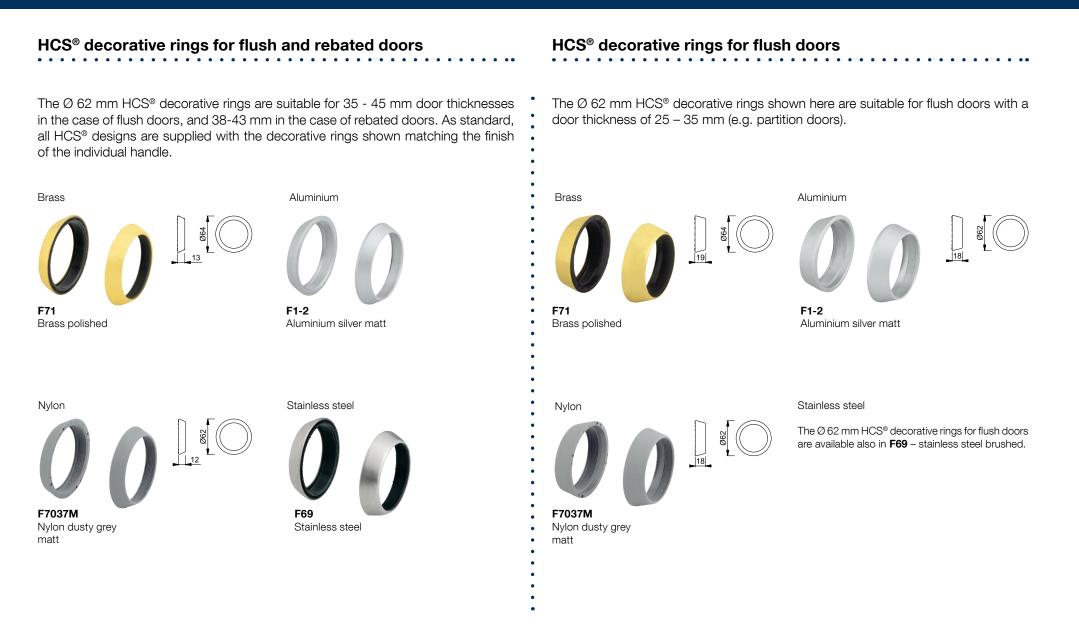
The various HCS[®] components and accessories enable you to meet also special requirements (locking functions, exchange of handles for renovation purposes, special backsets or varying door thicknesses).

HCS [®] clip-in components page 33	
HCS [®] decorative rings page 34 - 35	0 ()
HCS [®] latch sets page 36	
HCS [®] latch bolt adapter page 36	Č
HCS [®] strike plates page 37	•
HCS [®] for entrance doors page 37	



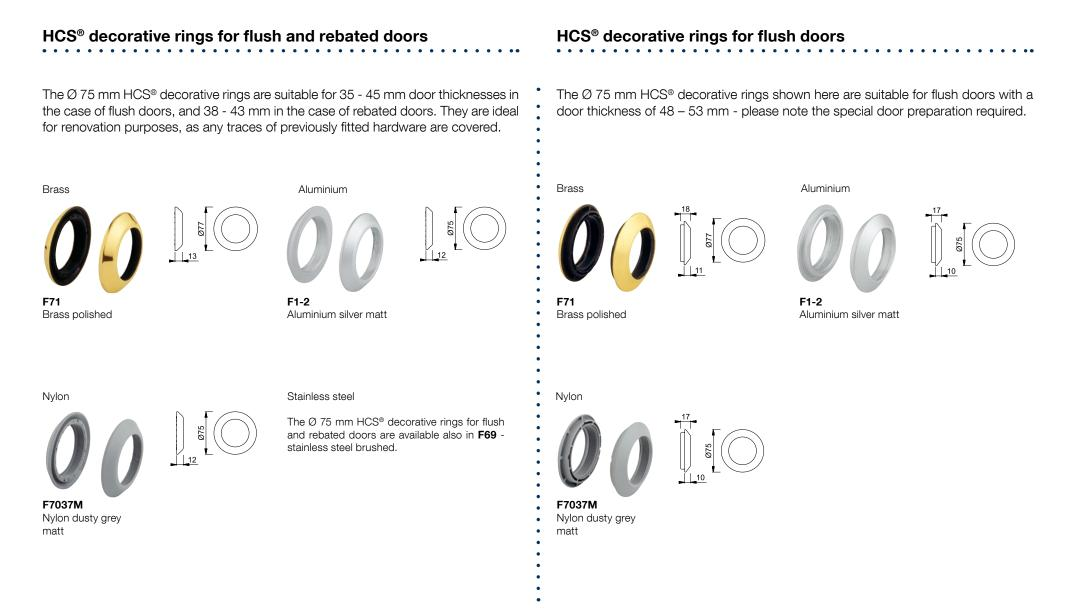


HCS[®] – supplementary range



The HCS® decorative rings are available also in other colours. Please ask your HOPPE contact partner for detailed information.





The HCS® decorative rings are available also in other colours. Please ask your HOPPE contact partner for detailed information.

HCS[®] – supplementary range

HCS® latch sets

The HCS® latch set is suitable for flush doors and rebated doors with a rebate of 24 mm. All HCS® designs are supplied with a latch set for a backset of 60 mm with the latch tube matching the finish of the handle as standard. In addition, HCS® latch sets are available for backsets of 50, 60 and 70 mm. Aluminium latch sets are available also for a backset of 80 mm.



F71 Brass polished



F1 Aluminium silver



F4

Aluminium bronze

On request the HCS® latch set in F71 - brass polished is available also with a brass latchbolt.

HCS® latch set with latch tube adapter

The HCS® latch set with latch tube adapter (HCS® FHA) is used for rebated doors with a rebate of 24 mm and latchbolt hole of 22 mm.







This HCS[®] latch set is available also with the F1 - aluminium silver finish to suit the silver HCS[®] - the adapter being in F69 - stainless steel brushed

HCS[®] latch tube adapter

The HCS® latch tube adapter (HCS® FHA) is used for flush doors with a latchbolt hole of 22 mm. It is ideal for renovation purposes, as any traces of previously fitted hardware are covered. It is not supplied as a standard accessory with the HCS®.

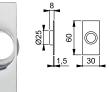


F71

F68 Stainless steel

HCS® FHA1





F69 Brass polished Stainless steel brushed

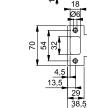
Brass polished polished



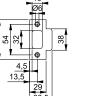
HCS[®] strike plates

The HCS® strike plates (HCS® SB), types A to C can be used for door frames of flush doors. They are not supplied as a standard accessory with the HCS®.

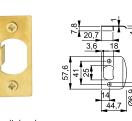




F71 Brass polished



HCS® SB-B



F71

HCS[®] SB-C

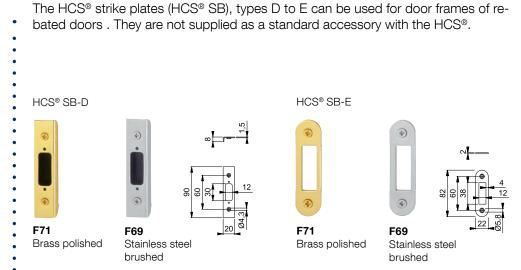


F71 Brass polished

Brass polished

The HCS® strike plates for flush doors are available in **F69** - stainless steel brushed as well as in F71 - brass polished.

HCS[®] strike plates



HCS[®] for entrance doors

On request the HCS® designs are available as door handle sets on rose (spindle version) with matching escutcheons to suit entrance doors (mortise lock, strike plate and profile cylinder not supplied). Door preparation is the same as for a standard HOPPE door handle sets on rose.



Escutcheon for HCS® spindle version